


Sanko Roof Deck



Colerbond Zincolume



Available in COLORBOND® steel, ZINCALUME® steel, PRIMAMAJU-R $^{\rm IM}$ steel and other types of coating or other materials.

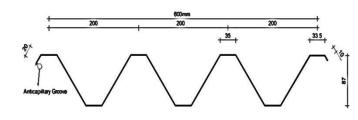
- Application: For industrial or commercial buildings.
- Special On-site Forming:
 For lengths exceeding the permissible normal transportation, roofing profile can be formed at site to eliminate end lapping.
- Easy Installation: Installed using self-drilled screws with bonded neoprene washers.



Effective Width : 600mm
Rib Height : 87mm
Minimum Roof Pitch : 1°

Natural Curve:

Minimum radius of curvature of steel structure is 150m.



Physical Properties

B.S.T. (mm)	0.42E	0.48E	+0.60E	+0.80E
Self Weight (kg/m²)	5.48	6.14	7.63	10.03

Maximum Recommended Support Spacings (m) - Roof

B.S.T. mm	End Span	Internal Span	Cantilever
0.42E	2.70	3.00	1.00
0.48E	3.00	3.20	1.00
+0.60E	3.60	4.00	1.50
+0.80E	4.50	5.00	2.00

Note: E = High Tensile Steel (550Mpa)

B.S.T. = Base Steel Thickness + = Non-standard Thickness

Maximum Recommended Support Spacings (m) - Wall

B.S.T. mm	End Span	Internal Span	Cantilever	
0.42E	2.90	3.30	1.00	
0.48E	3.20	3.60	1.00	
+0.60E	3.80	4.30	1.50	
+0.80E	4.70	5.30	2.00	

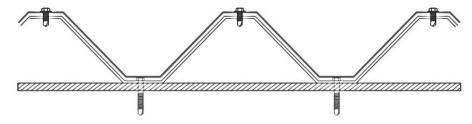
Installation

Laying Procedure

It is always advisable to lay sheets with side laps facing away from the direction of prevailing winds.

Crest Fixing For Roof

Self-drilling Hexagon head screws with bonded neoprene washers. (AS3566 Class 3)



End Laps

230 mm – For roof pitches below 5° 150 mm – For roof pitches above 5°



For enquiries, please contact:

Swissma Building Technologies Sdn Bhd (444319-T) Jalan Utas 15/7, Shah Alam Industrial Estate, P.O. Box 7053, 40700 Shah Alam,

Selangor Darul Ehsan, Malaysia **Tel: 603-5519 1360**

Fax: 603-5510 1362

Email: enquiry@swissma.com Website: www.swissma.com.my

Manufactured by:

Associated Steel Industries (M) Sdn Bhd (18972-X)
(A Subsidiary of Swissma Building Technologies Sdn Bhd)

Distributed by:				